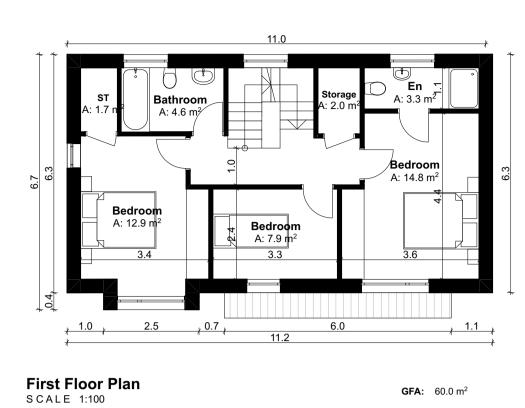
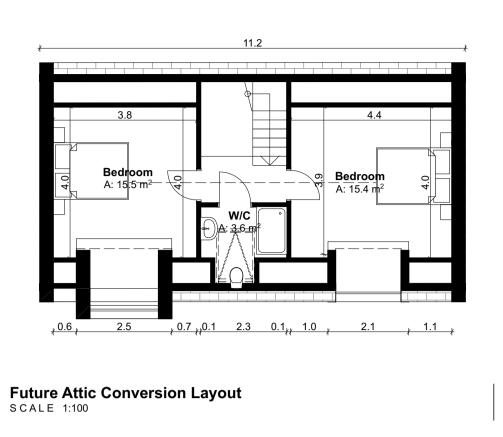


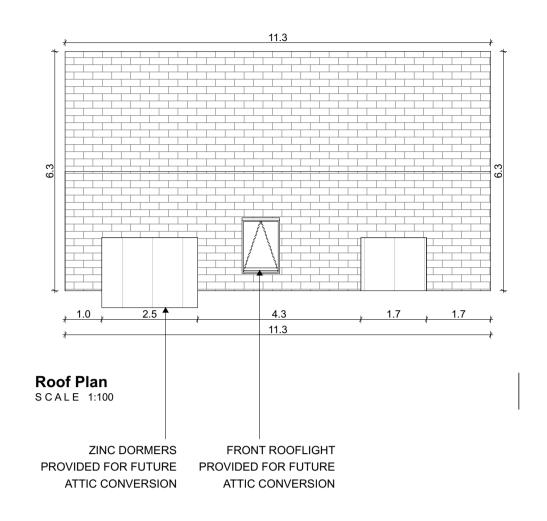
Ground Floor Plan SCALE 1:100





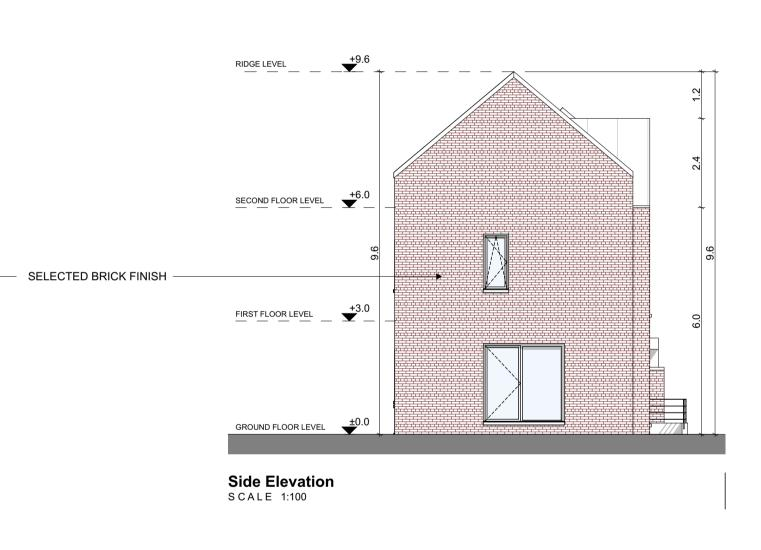
FUTURE ATTIC

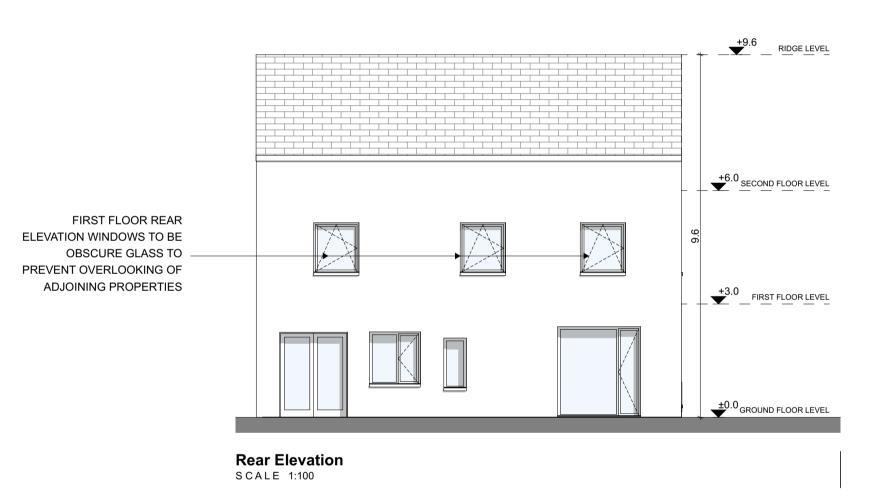
CONVERSION





GFA: 60.0 m²





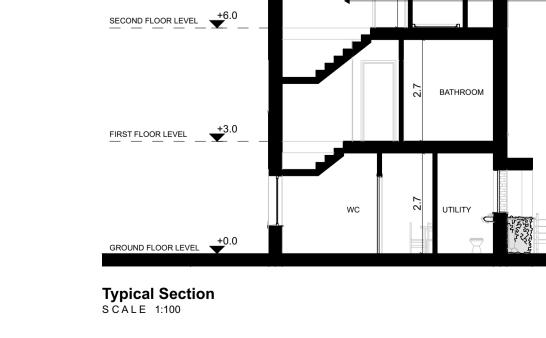
House Type - E-O(D) - Gross Internal Area			
Area Type	Proposed Area	DoHPCLG Area Min.	
Ground Floor	60.0 m ²		
First Floor	60.0 m ²		
Grand Total	120.0 m ²	92.0 m ²	

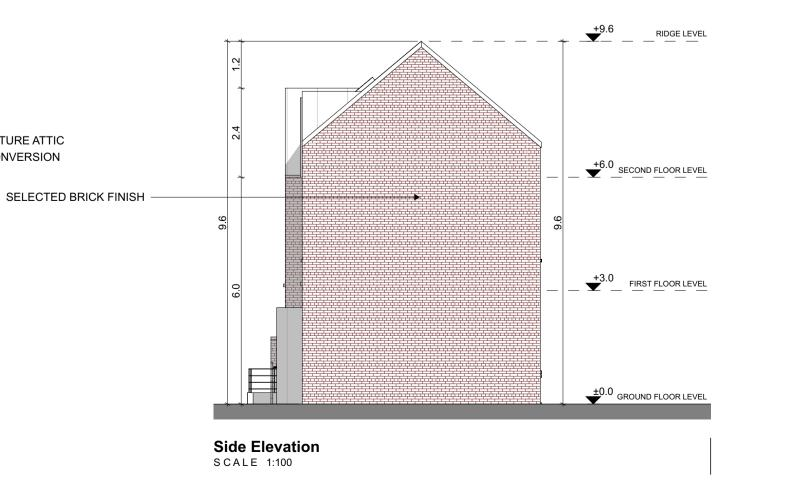
Have Time F O(D) Chara Provision & Deam Cines				
House Type - E-O(D) - Space Provision & Room Sizes				
Area Type	Proposed Area	DoHPCLG Area Min.		
Aggregate Bedroom Area	35.6 m ²	32 m ²		
Aggregate Living Area	45.2 m ²	34 m ²		
Main Living Area	22.3 m ²	13.0 m ²		

House Type - E-O(D) - Storage Provision				
Area Type	Proposed Area	DoHPCLG Area Min.		
Storage	6.9 m ²	5.0 m ²		
Refer to Site Plan for: - Finished floor levels to survey datum				

- Handing of type for each unit

Orientation





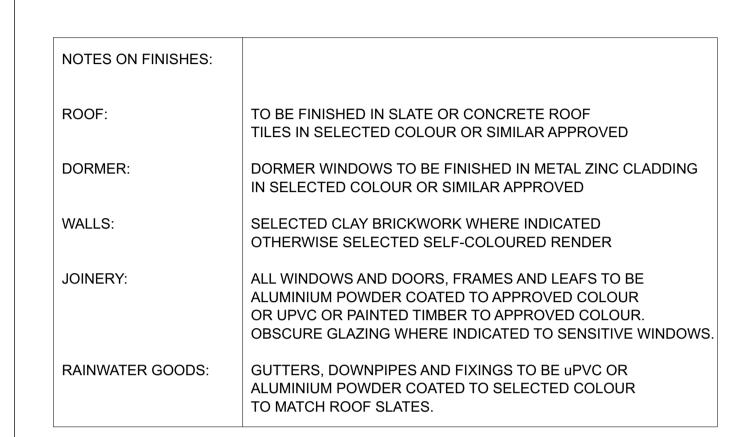
Notes

Do not scale from this drawing. Use figured dimensions only. All errors and omissions to be reported to the Architect.

This drawing is to be read in conjunction with relevant consultant's drawings. All dimensions are in millimetres and all levels are in meters to match Datums unless otherwise noted.

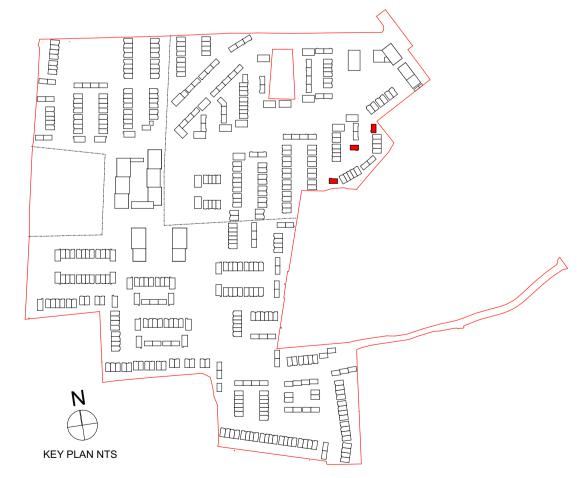
This drawing is for planning purposes only and not for construction.

This drawing or design may not be reproduced without permission.



FOR ORIENTATION AND HANDING PLEASE REFER TO SITE PLAN







DAVEY + SMITH Planning Application ARCHITECTS

TGFA: 120.0 m²

DAVEY+SMITH ARCHITECTS I 13 SEAPOINT BUILDING, 44/45 CLONTARF ROAD, CLONTARF, DUBLIN 3 | PH: 01 2447638 | EMAIL: info@davey-smith.com | WEB: www.davey-smith.com Layout ID: **D2101 - UT10** Series: Planning

Date: 31/08/2022 Project: Ashbourne SHD

Drawing Name: Type E-O(D) Detached Unit - Proposed Plans, Elevations and Section Status: Planning